My Portfolio Emily Whitworth

Interior Architecture



Initial Exploration into "Close Ups" of Plants

- Initial plant drawings and photographs, using coloured pencil.
- Exploring close ups of leaves and plants.



Direct Observation Sketches

• Direct observational sketches, in pencil and pen, of flowers and leaves and exploring how to put them together.



Direct Observation Oil Pastel Sketches

• Direct observation sketches of plants and flowers, exploring the use of different media and colours.



Tonal Drawings and Photographs

• Pencil tonal sketches of rose and iris, looking into shadowing and shading.




Images and Paintings of Deconstructed Parts of Flowers

 I wanted to look more closely into each flower so therefore, examined different parts using photography and then acrylic paint and watercolours.



"Close Ups" Final Piece

- Using coloured pencils to draw a close up of different parts of deconstructed flowers and plants.
- I used a black background to make the different colours stand out and used gold paper to frame it so that the two drawings come together.



Initial Photographs of Glasses as "Objects"

- I photographed a group of different shaped glasses filled with coloured liquids to see how they looked together as objects.
- I looked at how photographing from different perspectives and using different lighting would affect how they look.



One Line Sketches of Glasses

 I decided to take inspiration from Picasso and experiment with one-line drawings, looking at composition of lines.



Experimental Pieces using Ink

- I wanted to use vibrant colours to enhance my one-line drawings, therefore I looked at ink.
- I drew and painted my glass on one side of the paper only and then experimented by folding the paper over to create an interesting pattern on the opposite side.



Tissue Paper Composition Pieces

 I wanted to further explore other media for vibrant colours as well as looking at composition. Therefore, I experimented with tissue paper coated with varnish to create the glasses.



"Objects" Final Piece

• I used size A2 cut into a set of three to display my final piece, combining tissue paper and ink to get the vibrant colours I wanted.



Metal Wire Sculpture looking at "Transformations" of Faces

- Exploring the formation of faces and how they can change.
- I used metal wire as it allowed me to easily shape and change the face.



Portraits Showing Transformation of Faces with and without Make-up

 I wanted to look at the face as a whole and used acrylic paint and pencil to show the transformation of how make up and colour can change a face.



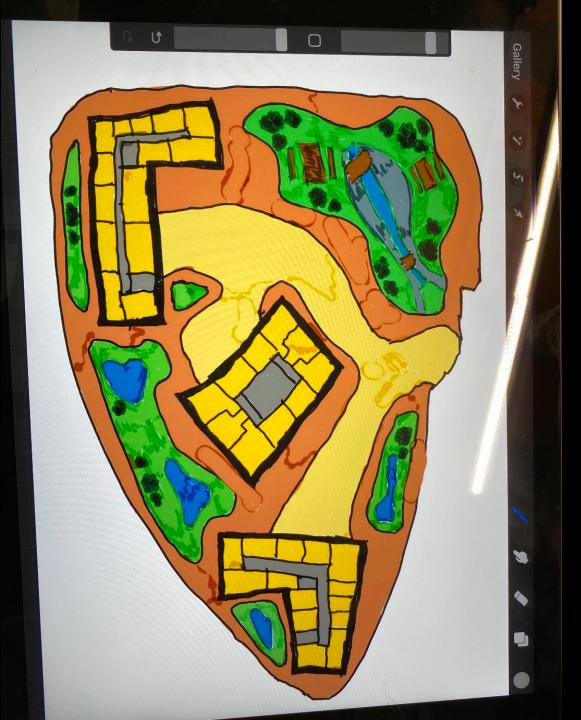
Face and Eye Make-up Designs

- Using make-up as a media, I looked at how different designs and colours impact the face and its individual features.
- Inspired by Picasso and Claude Monet (Water Lilies), I created different make-up designs, transforming the face.




"Transformations" Final Piece

• I took my favourite design, transforming it further with an overlay of coloured acetate to give it a pop art feel.




Architecture Work Experience, Digital Apartment Design Plan

 My architectural design plan of three apartment buildings on a pre-existing car park, avoiding an underground sewage pipe and incorporating landscaping, using digital software.



Pencil and Pen Sketches of Liverpool Metropolitan Cathedral

 As part of my work experience, I chose the Liverpool Metropolitan Cathedral as a building that inspired me and was tasked to draw detailed sketches of aspects of both the exterior and interior.



Interior Design Work Experience

 I was tasked to create mood boards for guest bedrooms for a current client, following the brief of neutral colours.



Self-Motivated Paintings and Drawings

 Outside of my coursework, I enjoy exploring new subjects and media such as oil paint. Here are some examples of such work.